# Maximise Your Space and Workflow

As a flexible modular system, DocuCentre S2010/S1810 is designed to save valuable office space and enhance your work environment. Choose a configuration that's perfectly tailored to your workflow requirements: a desktop set-up for personal or small group use, or a stand-alone device for easy access by multiple users, with an optional tray capacity of up to 500 sheets.



	СРМ	COPY	Local Print	Scan	Network Print	PLATEN	DADF	Duplex	Bypass tray
DocuCentre S2010 CPS Local model	20	✓	✓	✓	Option	✓	Option	Option	1
DocuCentre S2010 CPS Net model	20	✓	✓	✓	1	No	<b>✓</b>	1	✓
DocuCentre S1810 CPS Local model	18	✓	✓	✓	Option	✓	Option	Option	✓
DocuCentre S1810 CPS Net model	18	✓	✓	✓	<b>✓</b>	No	✓	✓	<b>✓</b>

Note: USB Cable is packaged with the main unit

#### Specifications of DocuCentre S2010 / S1810

#### Basic Functions / Copy Function

Item		DocuCentre S2010	DocuCentre S1810		
Туре		Desktop Type			
Memory		128MB (HDD Not Available)			
Scanning Resolution		600 x 600dpi			
Printing Resolution		600 x 600dpi (Text/Text-Photo/Photo)			
Halftone/Printable Colours		256 shades of grayscale			
Warm-up Time		30 seconds or less (at room temperature 20°C)			
Original Paper Size		Sheets/Books: Maximum 297 x 432mm (A3, 11 x 17")			
Output Paper	Maximum	Tray/ Bypass tray: A3, 11x17"			
Size*1	Minimum	Tray: B5, Bypass tray: A5SEF, 5.5x8.	5"		
	Image loss width	5.5 mm max. at top, right, and left 6.0 mm max. at bottom			
Output Paper	Tray	Tray1/Tray2(Option): 60 to 90gsm			
Weight*2	Bypass tray	60 to 110gsm			
First Copy Output T	ime	7.5 seconds or less (A4LEF)			
Reduction/	Preset	50%, 70%, 81%, 100%, 141%, 200%			
Enlargement	Variable	25% to 400% (in 1% increments)			
Continuous Copy	A4LEF/B5LEF	20ppm	18ppm		
Speed*3	A4SEF	15ppm	14ppm		
	B4/B5SEF	12ppm	12ppm		
	A3	10ppm	10ppm		
Paper Tray	Tray Standard Tray1: 250 sheets*4, Bypass tray: 100 sheets*5		0 sheets*5		
Capacity Optional		One Tray Module (Tray 2): 500 sheets *4			
	Maximum	850 sheets (Tray1 + Tray2 + Bypass tray)			
Continuous Copy*6		999 sheets			
Output Tray Capacity	/* <sup>4</sup>	250 sheets(A4)			
Power Supply		AC220-240V±10 % 8A for 50/60Hz			
Power Consumption		220V: 1.76kW or less, 240V: 1.92kW or less			
·		Sleep Mode 2.85W or less			
Dimensions*7		W 595 x D 569 x H 496mm (with Platen Cover)			
		W 595 x D 569 x H 581mm (with Document Feeder)			
Machine weight*8		30kg (with Platen Cover)			
		36kg (with Document Feeder)			

- \*1 Non-standard paper sizes cannot be used.
- \*2 Copying may not be performed correctly depending on the conditions.
- $^{\star}3$  The speed may be reduced due to image quality adjustment.
- \*4 When using 80 gsm paper.
- \*5 When using Fuji Xerox standard paper.
- $^{\star}6$  The machine may pause temporarily to perform image stabilization.
- \*7 Except power cord. Width include power cord: 622mm (w/ Platen Cover)
- \*8 Toner cartridge is not included.

The minimum holding period for replacement precision parts is 7 years after production is ceased for the main unit of the device.

Descriptions in this material, product specifications and I or appearances are subject to change without prior notice due to improvements. Please note that the product colour appears differently from the actual colour as a result of properties of papers o printing ink. Other company names or product names are registered trademarks or trademarks of each company.

#### For Your Safe Use

Before using the product, read the Instruction Manual carefully for proper use.

Use the product with an appropriate adequate power source and voltage displayed. Be sure to establish a ground. In the case of a failure or short circuit, an electric shock may result.

#### **Print Function**

Item	DocuCentre S2010	DocuCentre S1810
Type	Built-in Type	
Continuous Print Speed *1	Same as the Basic Functions/Copy	
Print Resolution	Output Resolution : 600 x 600dpi, Date	a processing Resolution : 600 x 600dpi
PDL	HBPL	
Protocol	Network connection: TCP/IP v4/v6	
Operating System *2	Windows® XP, Windows Server® 200	3, Windows Vista®,
	Windows Server® 2008, Windows® 7,	, Windows® XP x64,
	Windows Server® 2003 x64, Window	s Vista® x64,
	Windows Server® 2008 x64, Windows®	
Connectivity	Standard: USB2.0, Option: Ethern	et 100BASE-TX/10BASE-T

- \*1 The speed may be reduced due to image quality adjustment. Print speed may also drop depending on the documents.
- \*2 Please refer to the Fuji Xerox website for the latest supported operating systems.

#### Scan Function

Item		DocuCentre S2010	DocuCentre S1810		
Туре		Monochrome Scanner			
Scanning Resolution 600		600 x 600dpi, 400 x 400dpi, 300 x 300dpi, 200 x 200dpi			
Scanning Speed*1 18 sheets/min					
		[Fuji Xerox Standard Document(A4 LEF), 200dpi, using TWAIN driver (USB)]			
Connectivity		USB2.0			
TWAIN Driver	Operating	Windows® XP, Windows Server® 2003, W	/indows Vista®,Windows Server® 2008,		
(USB)	System*2	Windows® 7, Windows® XP x64, Windows	s Server® 2003 x64, Windows Vista® x64,		
	-	Windows Server® 2008 x64, Windows® 7	x64, Windows Server® 2008 R2 x64		

- \*1 The scanning speed varies depending to documents.
- \*2 Please refer to the Fuji Xerox website for the latest supported operating systems
- Note: TWAIN application is necessary to scan. Format of the file after scanning depends on each application.

#### **Duplex Automatic Document Feeder**

Item	DocuCentre S2010	DocuCentre S1810		
Туре	Duplex Automatic Document Feeder	Duplex Automatic Document Feeder		
Original Paper Size	Maximum: A3,11×17", Minimum: A5	Maximum: A3,11×17", Minimum: A5		
	38-128qsm (In Duplex:50-128qsm)			
Capacity*	110 sheets	110 sheets		
Feeding Speed (A4LEF)	20 sheets/minute	20 sheets/minute		
Dimensions / Weight	W540×D492×H95mm, 6.3kg	W540×D492×H95mm, 6.3kg		

<sup>\*</sup> When using 80 gsm paper

ENER

tion Prohibitions Please note that reproduction of the following is prohibited by law:
d overseas bank notes and coins, government-issued securities, national bonds and local bond certificates
age stamps and post cards. Certificate stamps stipulated by law. The reproduction of works for copyright

Domestic and overseas bank notes and coins, government-issued securities, national bonds and local bond certificates. Unused postage stamps and post cards. Certificate stamps stipulated by law. The reproduction of works for copyright purposes (literary works, musical works, paintings, engravings, maps, cinematographic works, photographic works, etc.) is prohibited except when they are reproduced personally, at home or within limited range according to the above. This product is equipped with an anti-counterfeit feature. This feature is not intended to prevent illegal reproduction. Be extremely careful about the management of equipment used.

For more information or detailed product specifications, call or visit us at

#### Fuji Xerox Vietnam Company Limited

4A Floor, Vincom Center

72 Le Thanh Ton Street, Dist. 1, HCMC

Tel: (84 8) 3829 0038 Fax: (84 8) 3829 0032

http://www.fujixerox.com.vn/







## DocuCentre S2010 / S1810

A3 Digital Monochrome Multifunction Device

The optimum print solution for small and home office



## Achieving versatility and value in one compact package

DocuCentre S2010/S1810 is the high performance addition to Fuji Xerox's award-winning fleet of monochrome multifunction devices (MFD).

Featuring an intuitive design and versatile copy, print, and scan capabilities, this he avy-duty and easy-to-use print solution is perfect for small or home of fices seeking to upgrade their daily productivity at a fraction of the cost.

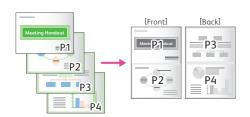
Whether it's continuous usage or large volume print jobs, DocuCentre S2010/S1810 delivers consistently high reliability and crisp print quality—all while making it ea sy to save office space and resources.



### Lower costs, elevated value

#### Save resources easily

Make the most out of paper and toner resources with the Multiple-Up function, which lets you print two pages on one sheet. When used in tandem with duplex mode, you can print up to four pages on just one piece of paper.



#### Calibrate your toner usage

By controlling the toner density in your print and copy jobs, you easily keep your running costs to a minimum. Click on the Toner Saver Mode button to instantly change copy density according to your print requirements.

#### Use your energy responsibly

Fuji Xerox makes it easy for you to work sustainably. At TEC values of 1.32 kWh, your MFD follows the stringent standards for energy efficiency set by the International Energy Star Program.

Note: TEC value of DocuCentre \$1810 is 1.24kWh.



### Industry-leading performance

#### High copy/print speed

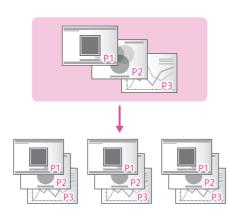
Enjoy maximum results fast, regardless of your document requirements: DocuCentre S2010 copies and prints at a rate of 20 pages per minute (ppm)\*1 in A4-size single-sided mode and 13 ppm in A4-size duplex mode.\*2

- \*1 A4LEF. In the case of DocuCentre \$1810, it is 18ppm.
- \*2 In the case of CPS Net model. The CPS Local model requires the optional Duplex.



#### Collation simplified

No need to shuffle through your high-volume printouts: electronically sort your multiplepage documents according to your desired page order for fuss-free print collection and collation.



#### Automatic Document Feeder\*1

The Automatic Document Feeder\*1 efficiently loads up to 110 A4-size document pages\*2 for effortless copying, while the durable document platen glass handles small documents and books of varying sizes for

- \*1 In the case of CPS Net model. The CPS Local model requires the optional duplex automatic document feeder.
- \*2 80 gsm paper.



### **Easy-to-Master User interface**

DocuCentre S2010/S1810 features an intuitive and clutter-free control panel, with your most frequently used print, copy, and scan functions right at your fingertips.

> Simplified configuration for duplex printing, pages per side, paper orientation, and collated options

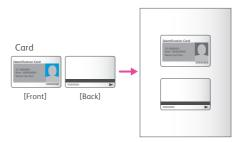
Space-saving output tray designed for accessible printout collection



#### Versatile features

#### ID card copy

Press the ID Copy button to easily copy, both sides of your ID card onto one document, with automatic image centering.



Connect your DocuCentre S2010/S1810 in accordance with your printing needs: either directly to your computer with a USB cable, or through Ethernet 100BASETX/10Base-T support for a networked print configuration

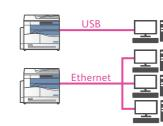
Tailor-made connectivity

across multiple computers.\*

\* In the case of CPS Net model. The CPS Local model requires the optional Simple Network Print Kit.



Printer driver UI screen



#### Crisp image digitalisation in a snap

Use your DocuCentre S2010/S1810 to digitise monochrome documents up to a maximum size of A3 and a resolution of 600 dpi—and deliver scanned data directly to your PC. The Automatic Document Feeder\*1 also performs high-speed scans of multi-page documents at a rate of 18 sheets per minute.\*2

- \*1 In the case of CPS Net model. The CPS Local model requires the optional automatic document
- \*2 Fuji Xerox standard documents (A4LEF), 200 dpi, using TWAIN driver (USB).

